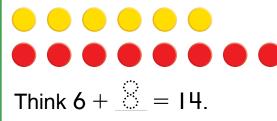
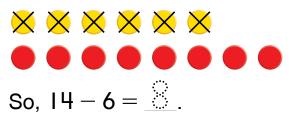
Another Look! Addition facts can help you subtract. Use the pictures to find the missing numbers.

## Addition Fact



Subtraction Fact

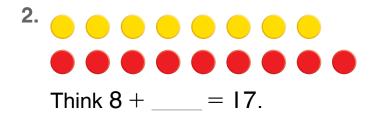


Homework & Practice I-6 Think Addition to **Subtract** 


Ť

**HOME ACTIVITY** Make up problems during daily activities such as, "If I have 12 eggs and I use 3 of them, how many eggs do I have left?" Have your child write and solve the subtraction sentence using addition facts.

Addition facts can help you subtract. Use the pictures to find the missing numbers. I. • • • • • • • • • • • Think 9 + = 13. So, 13 – 9 = \_\_\_\_.



## $\times \times \times \times \times \times \times \times \times \times$



**Higher Order Thinking** Circle the addition fact that will help you subtract. Write an equation to solve each problem.

3. Lucy had 12 books. She gave 3 books 4. Pam has 20 marbles. to Michael. How many books does She puts 10 marbles in a jar. Lucy have now? How many marbles are **NOT** in the jar? 3 + 1220 + 103 + 99 + 9 Think about the parts and 6 + 610 + 10the whole. books marbles 5. 
 MP.8 Generalize Subtract. Write 6. 
Assessment Maria has I I rings. the addition fact that can help you. She loses 3 rings. Which addition fact can help you find 19-9= how many rings Maria has left? 9 + = 193 + 1 = 4 6 + 5 = 11How do addition facts help you (A) $(\mathbf{C})$ subtract? 3 + 8 = 11 2 + 9 = 11**(B) (D)**