

Homework
& Practice 4-3
Models to Add
2-Digit Numbers



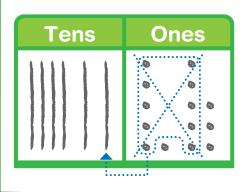
HOME ACTIVITY Ask your child to show you how to add 27 + 34. Have your child explain each step of the addition.

Another Look! You can use these steps to add. Add 46 + 18.

Way I:

Step I: Draw the tens and ones.

Make I ten with 10 ones.



Step 2: Count the tens. Count the ones.

Tens	Ones

Way 2:

	Tens	Ones
	4	6
+	ı	8
	6	



Follow the steps to add. Draw place-value blocks to show your work. Regroup if needed.

١.

	Tens	Ones
+	2 2	4 9
Ť		

2.

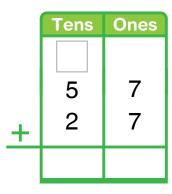
Digital Resources at PearsonRealize.com

	Tens	Ones
	3	8
+	4	5

Higher Order Thinking Write the missing numbers.

Draw place-value blocks if you need to.

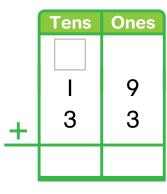
3.



4.

	Tens	Ones
÷	6 I	2 5
-		

5.



Remember to write the regrouped numbers.

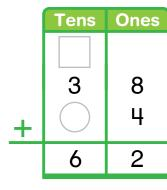
6.

Tens	Ones
2	7
	8
	0
4	5
	2 (

7.

	Tens	Ones
+	2 5	7
	8	0

8.





9.

MP.2 Reasoning Lia has 38 red cups. She has 25 blue cups.

How many cups does Lia have in all?

10. Assessment Do you have to regroup to find each sum? Choose Yes or No.

$$22 + 41 = ?$$

Voo
Yes

$$19 + 60 = ?$$

$$64 + 28 = ?$$

cups